

For Earth, For Life



kubota compact excavator KX030-4

Designed for efficiency, built for stability, and created for comfort, the new KX030-4 redefines the compact excavator.



SUPERIOR PERFORMANCE

The KX030-4 gets the job done where larger excavators can't maneuver. Powerful breakout forces combined with the ability to simultaneously operate the pilot controlled hydraulic functions make the work day more productive.

Powerful breakout force

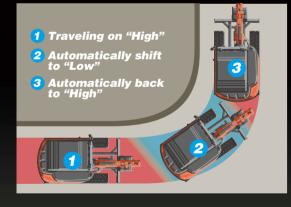
The KX030-4 delivers an impressive bucket breakout force of 6924 lbs. The powerful and well-balanced arm and bucket design allows the operator to dig faster, deeper (9'7" / 2980 mm) and more efficient even in the toughest conditions. The working range for reach and dig depth are excellent that operators will appreciate in terms of daily productivity.

Kubota original engine

The KX030-4 is powered by a proven Kubota tier 4 final diesel engine. The engine power is matched with the abilities of the hydraulic system to maximize digging and lifting performance. Operators also benefit from the minimal noise and vibration.

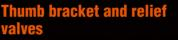
Auto-shift

The auto-shift automatically shifts travel speed from high to low, depending on traction and terrain, allowing smoother operation when dozing and turning.



Third-line hydraulic return

When working with one-way hydraulic attachments, such as a breaker or brush cutter, the standard thirdline hydraulic return system allows oil flow directly to the tank without having to return oil back through the main control valve. This simple flow return system provides greater flow efficiency, reduced back pressure and less heat.



The factory installed mount brackets and hydraulics significantly reduce the time needed to mount accessories.

AUX diverter valve

The diverter valve allows the hydraulic thumb attachment to remain connected while diverting oil flow to other auxiliary attachments when needed, reducing transition time between attachments and improving overall productivity.

Simultaneous operation

Many jobs require the simultaneous operation of the boom, arm, bucket, and swivel for efficient operations. There are two variable displacement pumps that distribute a correct amount of oil flow to each function according to the joystick lever stroke. The ability of simultaneous operation enables continuous high production while performing multiple functions.

Proportional flow control of auxiliary circuit

The thumb-operated switch on the right joystick allows easy proportional flow control of the AUX circuit.



Right control lever

Dozer blade float

You don't need to adjust the dozer height to make a clean ground surface. After backfilling, just travel backward along the covered ditch with the dozer in the float position. Ground finishing work is now fast and easy!





Design of the second second

SPACIOUS CAB AND DELUXE INTERIOR

T

The large cab* offers a wider entrance, greater leg room, more floor space and a luxurious interior to make the work day more comfortable. Operability is greatly enhanced with more easy-to-use features than ever before. *Heater only

Large operator's station

With a large and comfortable operator's station, the KX030-4 offers an extra level of comfort and convenience that operators are sure to appreciate during long jobs.

New front meter panel

The new user-friendly front meter panel puts convenience at your fingertips. Positioned to the front right corner of the operator for better visibility and accessibility, it features easy one-touch button operation to view the time. hour meter, and tachometer. Warning lamps with codes on the display will alert you of machine conditions such as overheating, hydraulic system monitoring, or a low battery.

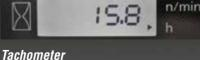


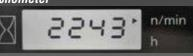
- **1**. Fuel Level Gauge 2. Water Temperature Gauge 3. Warning Lamps
- (Engine oil pressure, Battery charge, Coolant temperature)
- 4. LCD Display (Time, Hour, rpm)

Time

15:00 n/min

Hour Meter





Easy-open front slide window

Unlike many excavator windows, the front glass window of the KX030-4 opens with ease. Just flip the latches on the window sides and slide it up. A gas-assist mechanism makes this action almost effortless.

A

Easy Cab entry and exit

The wide cab entrance allows quick access in and out for those jobs where you spend your day continually on the move.

The Two-Pattern Selection System positioned under the seat allows the operator to shift control styles conveniently while seated. A simple turn of a switch is all it takes to select between the ISO pattern and the SAE backhoe pattern. This standard feature allows operators to choose their preferred choice of operation for comfort and efficiency.

A. Flat foot space

The flat foot space enables easy entry and exit and enhances comfort by providing ample leg room to reduce fatigue even during long hours of operation.

B. 2-speed travel switch

By conveniently placing the 2-speed travel switch on the dozer lever, dozing operations can be done



faster and easier without having to remove your hand from the dozer control lever during operation.

Cup holder

With the convenience of a bigger cup holder. you can guench your thirst and work longer without leaving your seat.

D. Wrist rest

A thoughtfully designed wrist rest enhances operation and reduces operator fatigue.

E. Suspension seat

Designed for better fit and comfort for long hours of work. Kubota's standard highback suspension seat minimizes strain and operator fatigue by accommodating your individual posture and weight. A seat belt is fitted as standard with a 3 " available as an

E



MAINTENANCE & SAFETY

With the KX030-4, operators can work with confidence knowing they are protected by the ROPS/OPG on both the open station or optional enclosed cab. Furthermore, the engine compartment is ergonomically organized with easy access to the radiator and engine oil cooler to make routine maintenance and

inspections a breeze.

The ROPS/OPG (Top Guard, Level I) canopy / cabin provides protection in the event of accidental rollovers and falling objects.

A. Battery

- **B.** Oil cooler
- C. Radiator
- **D.** Air cleaner
- **E.** Engine coolant reservoir tank
- **F.** Fuel filter
- G. Water separator

Travel lock system

The travel lock system locks the tracks to prevent inadvertent movement of the machine. This keeps the excavator secure during transport or while parked on slopes.

Swivel negative brake

The swivel negative brake automatically locks the swivel function in its current position. This prevents unexpected machine movement. It's particularly useful during work on slopes or when transporting the excavator between worksites.

Protected cylinder hoses

The cylinder hoses for arm and bucket are located inside the boom to protect the hoses from any type of damage.



Tie down points

and the dozer.

For secure transportation, tie down points

are installed on the track frame, swivel frame,

KX030-4 EQUIPMENT

12V power outlet

Engine/Fuel system

Water separator with drain port

Double element air filter

• Cup holder

• Horn

STANDARD EQUIPMENT

Machine safety system

- Travel lock system
- Fully locked hydraulic system
- Swivel negative brake • Tie down brackets

Working equipment

- 2 working lights on cab and 1 light on the boom
- Auxiliary hydraulic circuit 1 with proportional control on right control lever
- Thumb bracket and relief valve
- Dozer Blade

Operator's space

- ROPS/OPG(Top Guard Level I) canopy
- Weight adjustable suspension seat
- Retractable seat belt
- Hydraulic pilot control levers with wrist rests
- Two pattern selection system
- Front meter panel with diagnosis function

WORKING RANGE

	M	KX030-4		
Α	Max. digging height		ft. in. (mm)	15'1" (4610)
В	Max. dumping height		ft. in. (mm)	10'4" (3180)
С	Max. digging depth		ft. in. (mm)	9'7" (2980)
D	Max. vertical digging	depth	ft. in. (mm)	6'7" (2070)
Е	Max. digging radius a	t ground	ft. in. (mm)	15'9" (4860)
F	Max. digging radius		ft. in. (mm)	16'3" (4970)
G	Min. turning radius	W/O swing	ft. in. (mm)	6'5" (1980)
		W swing	ft. in. (mm)	5'1" (1570)
Н	Min. tail turning radiu	S	ft. in. (mm)	3'9" (1200)

LIFTING CAPACITY

LIFT POINT HEIGHT (ft)		INT	LIFTING CAPACITY OVER-FRONT BLADE DOWN			LIFTING CAPACITY OVER-SIDE		
		-	LIFT POINT RADIUS (ft)			LIFT POINT RADIUS (
	(11)		8	10	12	8	10	
		6	1.55	1.30	1.17	1.55	1.13	(
		4	2.00	1.50	1.26	1.51	1.09	(
		2	2.34	1.67	1.34	1.43	1.04	(
	GL	0	2.43	1.75	1.36	1.39	1.01	(

- AUX diverter valve
- AUX oil flow adjustable from digital panel

Others

Tool box

• Grease oun holder

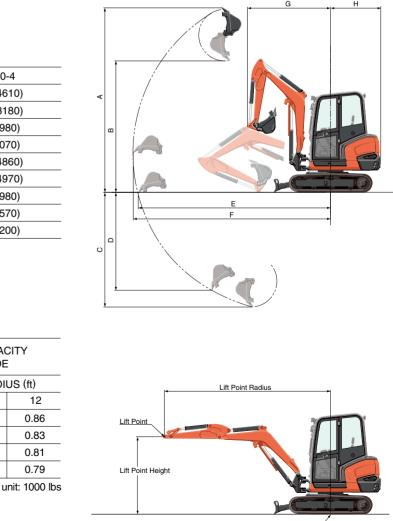
OPTIONAL EQUIPMENT

- Cab with heater only
- Travel alarm
- Canopy lights
- Cab mirror
- Travel foot pedal
- 3" Seat Belt
- Cab Radio



Hydraulic system

- Variable displacement pump • Hydraulic pressure checking ports Pressure accumulator Straight travel circuit Third line hydraulic return
- Auxiliary circuit with proportional control



Axis of Rotation